# Student Satisfaction Survey (National Assessment & Accreditation Council requirement)

06:14

1273

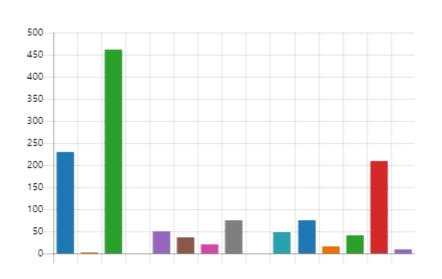
Responses Average time to complete

Active

Status

#### 1. Class

230 B.Com 3 B.Sc 461 0 B.M.M./ B.A.M.M.C B.M.S 50 B.B.I 37 B.A.F 21 B.F.M 75 B.Com (Hons) 0 **B.Sc-Biochemistry** 47 B.Sc- Biotechnology 74 B. Sc-Computer Science 17 M.A. 40 208 M.Sc M.Com 10



#### 2. Year of the degree program

First Year 507
Second year 434
Third year 332



#### 3. Division

	А
•	В
•	С
•	D
_	_

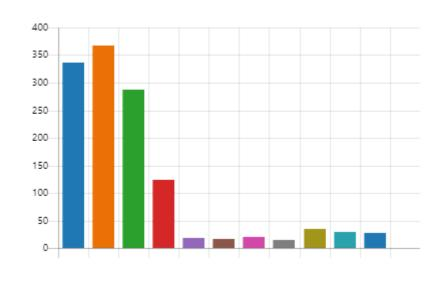
Α
В
С
D
Е
F
G
Н
I
J
K
L

336	
367	
287	
123	



28

0



#### 4. How much of the syllabus was covered in the class?

4 – 85 to 100%	993
3 – 70 to 84%	212
2 – 55 to 69%	50
1- 30 to 54%	13
O –Below 30%	5



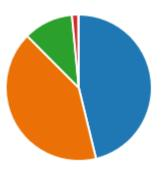
## 5. How well did the teachers prepare for the classes?

4 –Thoroughly	528
3 – Satisfactorily	691
2 – Poorly	47
1 – Indifferently	5
0 – Won't teach at all	2



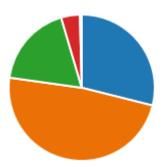
#### 6. How well were the teachers able to communicate?

4 – Always effective	588
3 – Sometimes effective	526
2 – Just satisfactorily	140
1– Generally ineffective	18
0– Very poor communication	1



#### 7. The teacher's approach to teaching can best be described as

4– Excellent	368
3 – Very good	615
2 – Good	232
1 – Fair	53
O– Poor	5



## 8. Fairness of the internal evaluation process by the teachers.

4 – Always fair	631
3 – Usually fair	500
2 – Sometimes unfair	126
1 – Usually unfair	7
O– Unfair	9



## 9. Was your performance in assignments discussed with you?

4 – Every time	299
3 – Usually	425
2 – Occasionally/Sometimes	284
1 – Rarely	145
O– Never	120



10. The institute takes active interest in promoting internship, student exchange, field visit opportunities for students.





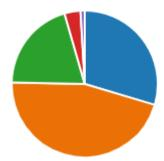
11. The teaching and mentoring process in your institution facilitates your cognitive, social and emotional growth.

4 – Significantly	311
3 – Very well	506
2 – Moderately	339
1 – Marginally	79
O– Not at all	38



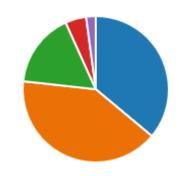
12. The institution provides multiple opportunities to learn and grow.

4 – Strongly agree	377
3 – Agree	582
2 – Neutral	257
1 – Disagree	45
0- Strongly disagree	12



13. Teachers inform you about your expected competencies, course outcomes and programme outcomes.

4 – Every time	459
3 – Usually	518
2– Occasionally/Sometimes	210
1 – Rarely	59
O– Never	27



14. Your mentor does a necessary follow-up with an assigned task to you.

4 – Every time	489
3 – Usually	491
2 – Occasionally/Sometimes	161
1 – Rarely	81
0 – I don't have a mentor	51



15. The teachers illustrate the concepts through examples and applications.

4 – Every time	602
3 – Usually	500
2 – Occasionally/Sometimes	137
1– Rarely	32
0 – Never	2



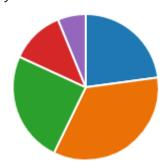
16. The teachers identify your strengths and encourage you with providing right level of challenges.

4 – Fully	355
3 – Reasonably	497
2 – Partially	251
1 – Slightly	109
0– Unable to	61



17. Teachers are able to identify your weaknesses and help you to overcome them.

4 – Every time	291
3 – Usually	437
2 – Occasionally/Sometimes	314
1 – Rarely	152
0 – Never	79



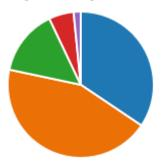
18. The institution makes effort to engage students in the monitoring, review and continuous quality improvement of the teaching learning process.





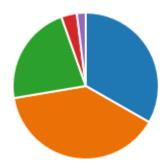
19. The institute/ teachers use student centric methods, such as experiential learning, participative learning and problem-solving methodologies for enhancing learning experiences.

4 – To a great extent	438
3 – Moderate	559
2 – Somewhat	186
1 – Very little	70
0 – Not at all	20



20. Teachers encourage you to participate in extracurricular activities.

4 – Strongly agree	423
3 – Agree	498
2 – Neutral	283
1 – Disagree	44
0 – Strongly disagree	25



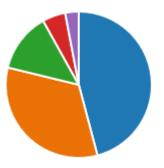
21. Efforts are made by the institute/ teachers to inculcate soft skills, life skills and employability skills to make you ready for the world of work.

4 – To a great extent	437
3 – Moderate	492
2 – Somewhat	227
1 – Very little	82
0 – Not at all	35



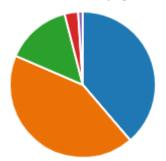


4 – Above 90%	584
<b>3</b> – 70 – 89%	419
2 – 50 – 69%	167
<b>1</b> – 30 – 49%	65
0 – Below 29%	38



23. The overall quality of teaching-learning process in your institute is very good.

4 –Strongly agree	493
3 – Agree	544
2 – Neutral	185
1 – Disagree	38
<ul><li>0 – Strongly disagree</li></ul>	13



24. Give three observation / suggestions to improve the overall teaching – learning experience in your institution.

513

Responses

Latest Responses

"College & Teachers supporting students with a bit of leverage in atten...

"Everyone teaches really good. But sometimes ,lots of things alotted at ...

**152** respondents (**29**%) answered **students** for this question.

students do their work

opportunity for students

students for field

communication between teacher students and teachers

activities in which students

Students mostly are able online teaching

students in their assignments

focus on student

teachers and students teachers are good help students

interaction between students

science students students show the lack

Teachers should be more interactive